



A more engaging, intuitive and fun way of teaching!

# Feature Update Release

May 22, 2025

Note: Feature updates might be carried out periodically without prior notification, to provide a better user experience. Please contact us via Chat Support for assistance regarding the platform.



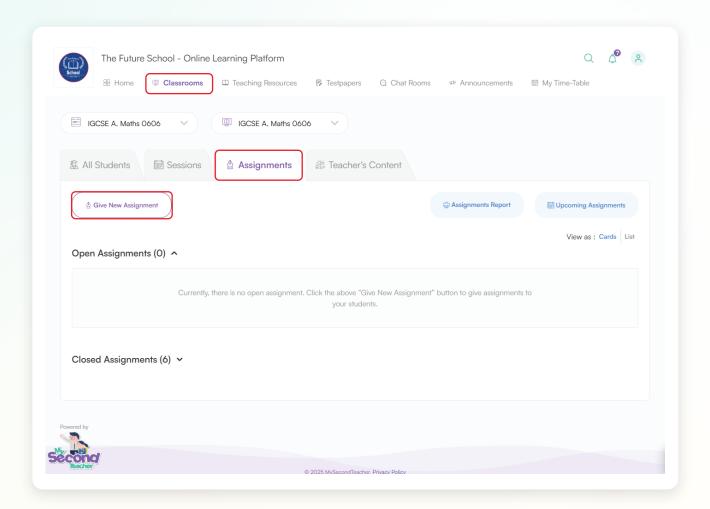


# **Assignment Grading System**

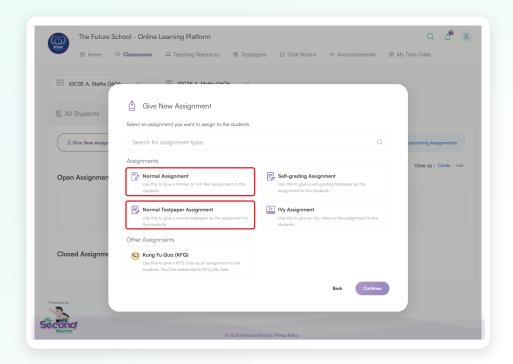
Teachers can now grade students using the **Grading System (A-F)** in 'Normal Assignment' and 'Normal Testpaper Assignment' with the following steps:

Go to the "Classrooms" tab and select "Assignments"

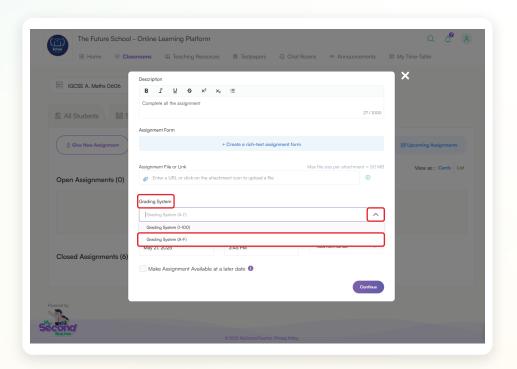
Click on "Give New Assignment"



Select the Assignment type (i.e., Normal Assignment or Normal Testpaper Assignment)



Fill in the details and choose the Grading System (A-F)

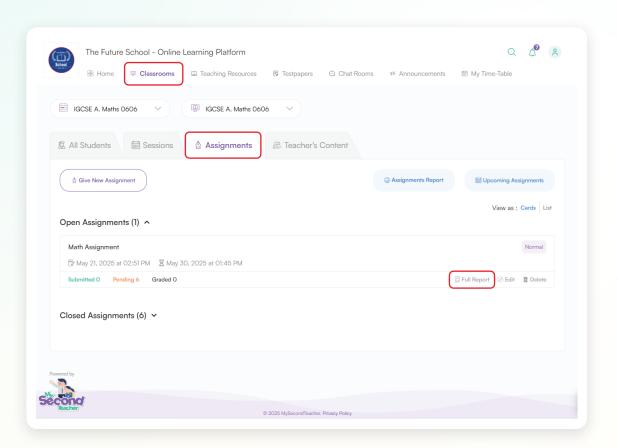


# **Grade Assignments**

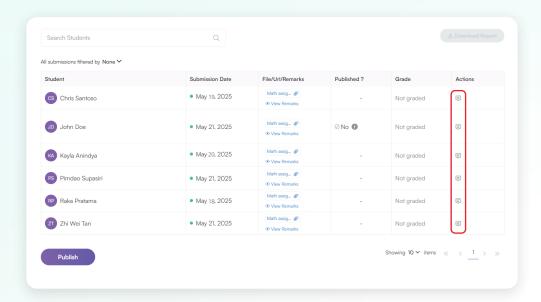
Once students submit the assignments, teachers can grade them using the **Grading System (A-F)**.

Go to the "Classrooms" tab and select "Assignments"

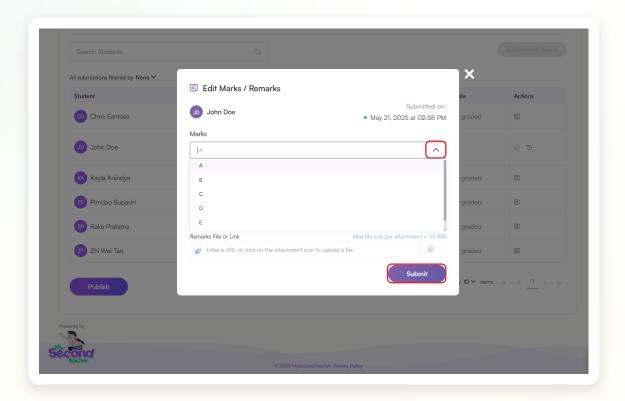
Click on the "Full Report" of the assignment you want to grade



## Click on the "Add Grade/Remarks" button in the 'Actions' column

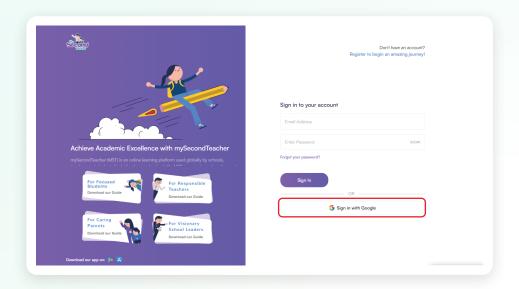


Provide the grades and click on "Submit"



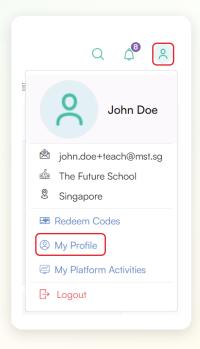
# Google Sign in

The platform now supports **Google sign in** for all users, including **Students, Teachers, Leaders,** and **Parents.** 

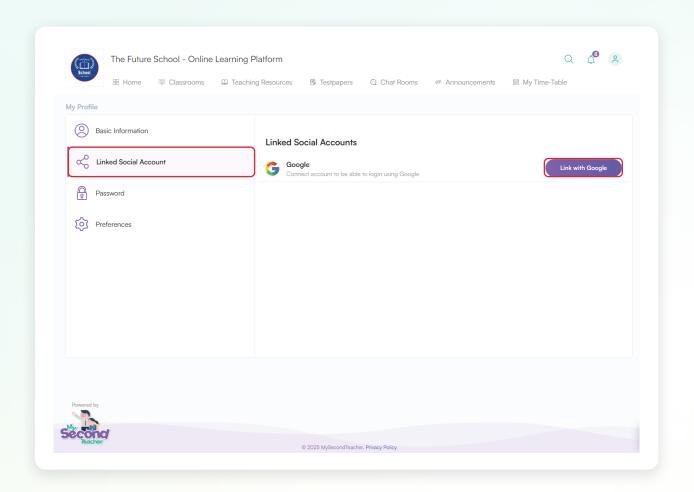


To link the Google account,

Click on the "Profile" icon and go to "My Profile"



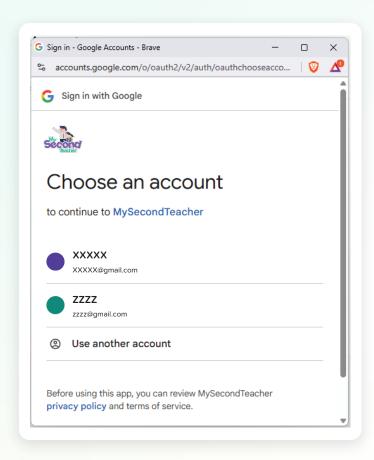
Go to "Linked Social Account" tab and click on "Link with Google"



### Feature Release

You will then be redirected to the Google Authorisation Page.

Choose your email address and continue to sign in.



Your Google account will be linked successfully. Once linked, you can sign in directly using your Google account.